The Experience of Whipps Cross University Hospital

A trends analysis report by Healthwatch Waltham Forest, 10 July 2022



Healthwatch is the official consumer champion for users of health and social care services. We listen to people's stories, good and bad, and report on their collective experience. In this report, we examine the experience of Whipps Cross University Hospital.

Reporting Period: 1 July 2021 - 30 June 2022

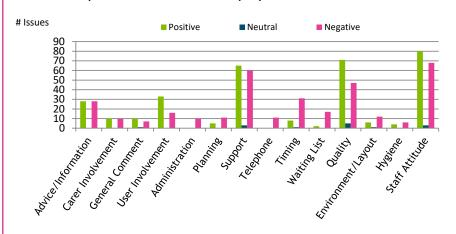


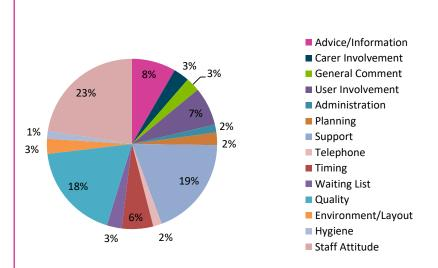


2. Top Trends: Which service aspects are people most commenting on?



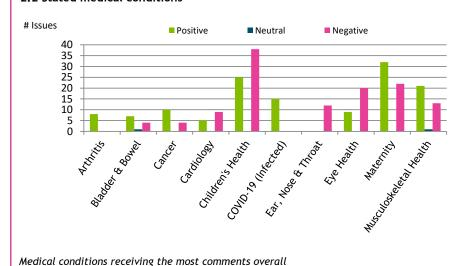
2.1 Service aspects: 735 issues from 162 people

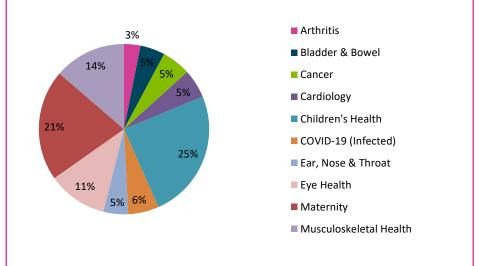




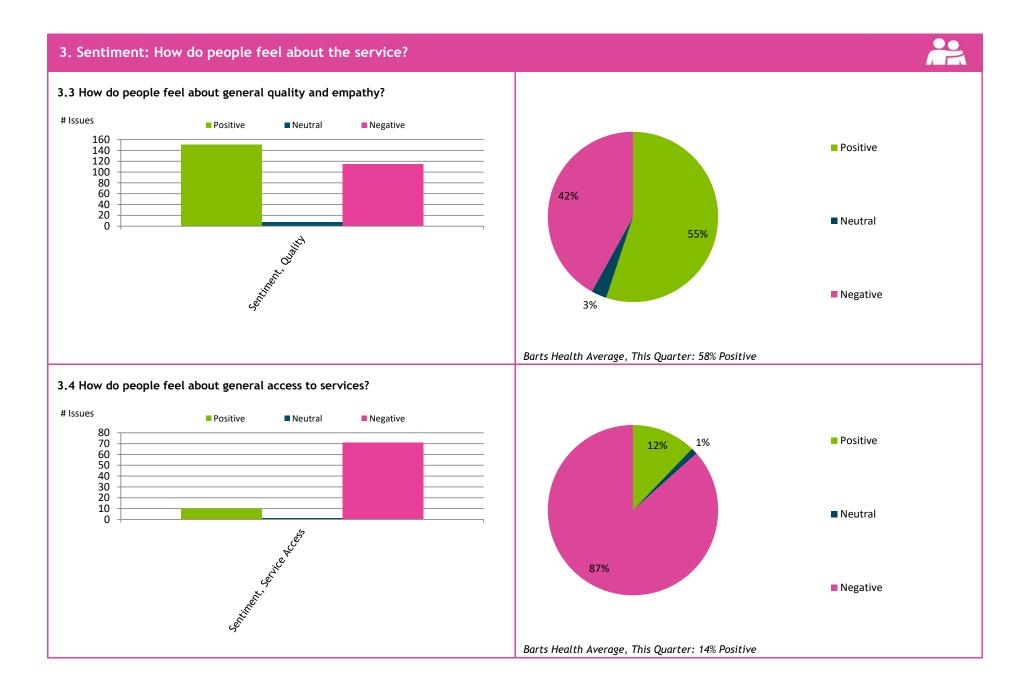
Issues receiving the most comments overall. See pages 18-19 for issue descriptions.

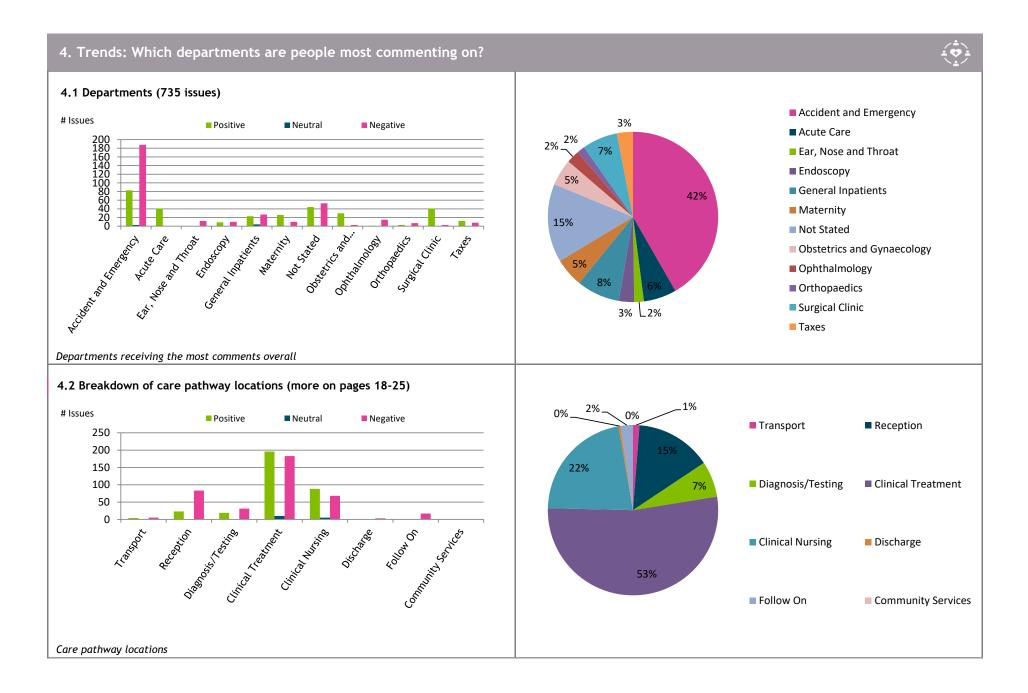
2.2 Stated medical conditions

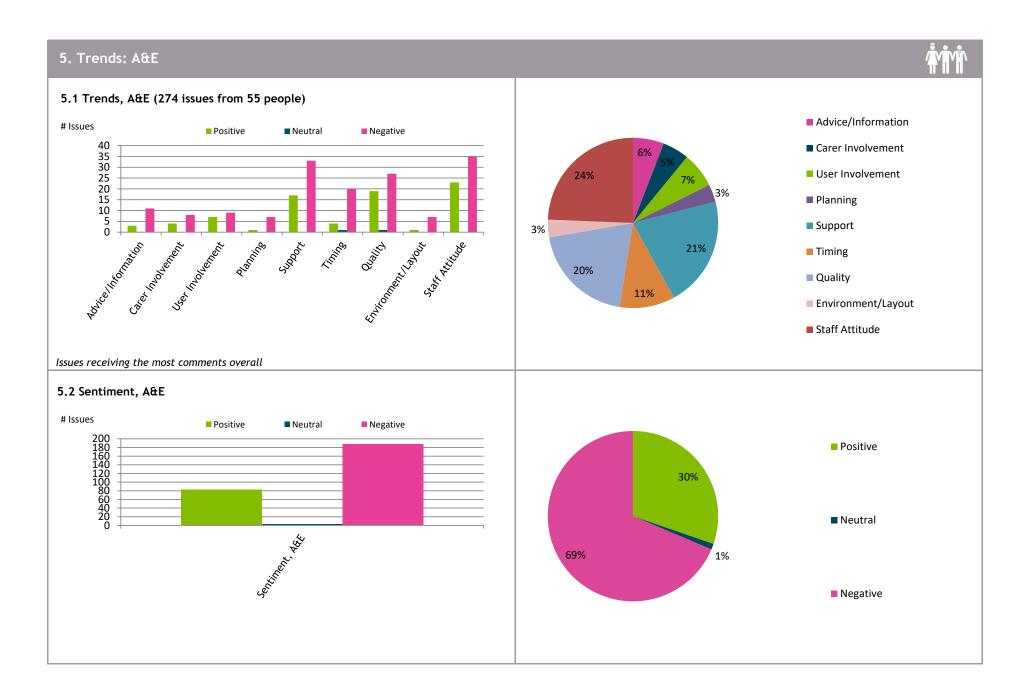


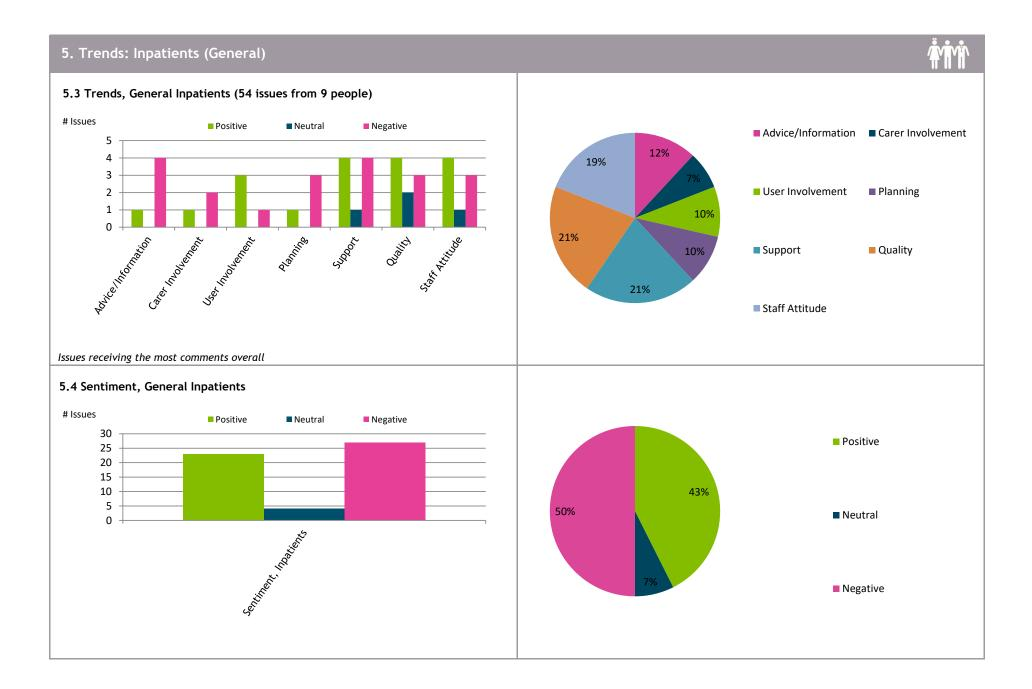




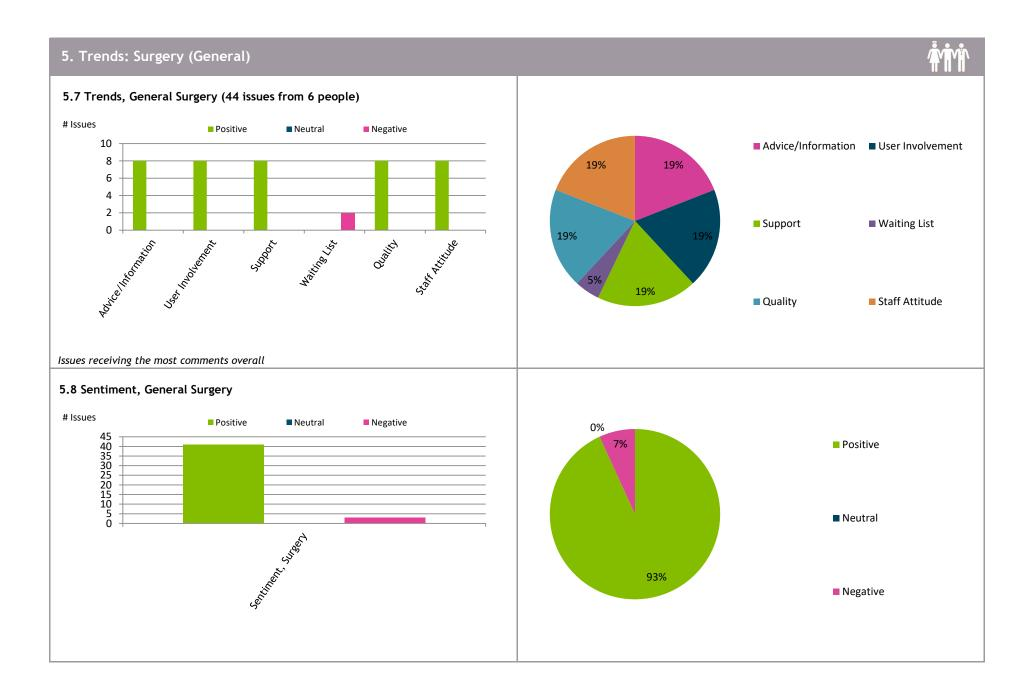




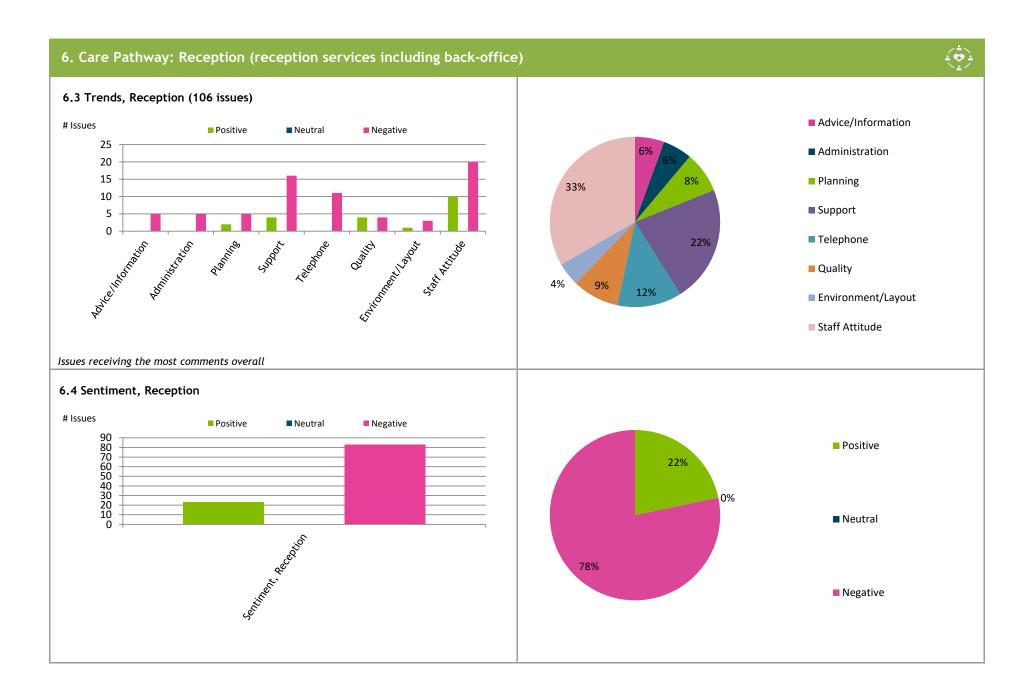


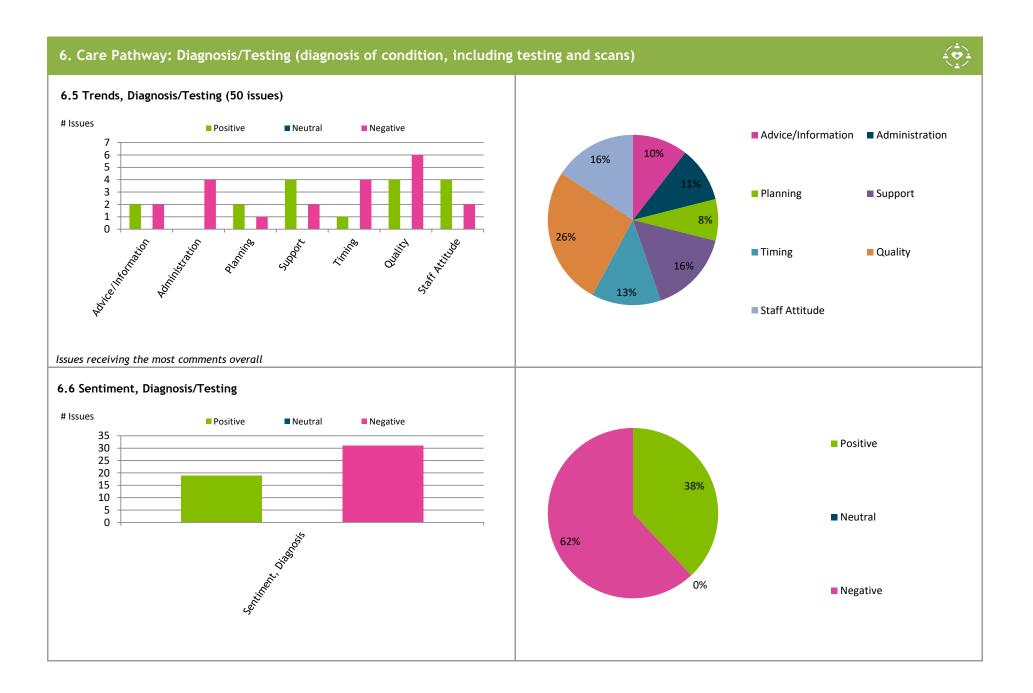


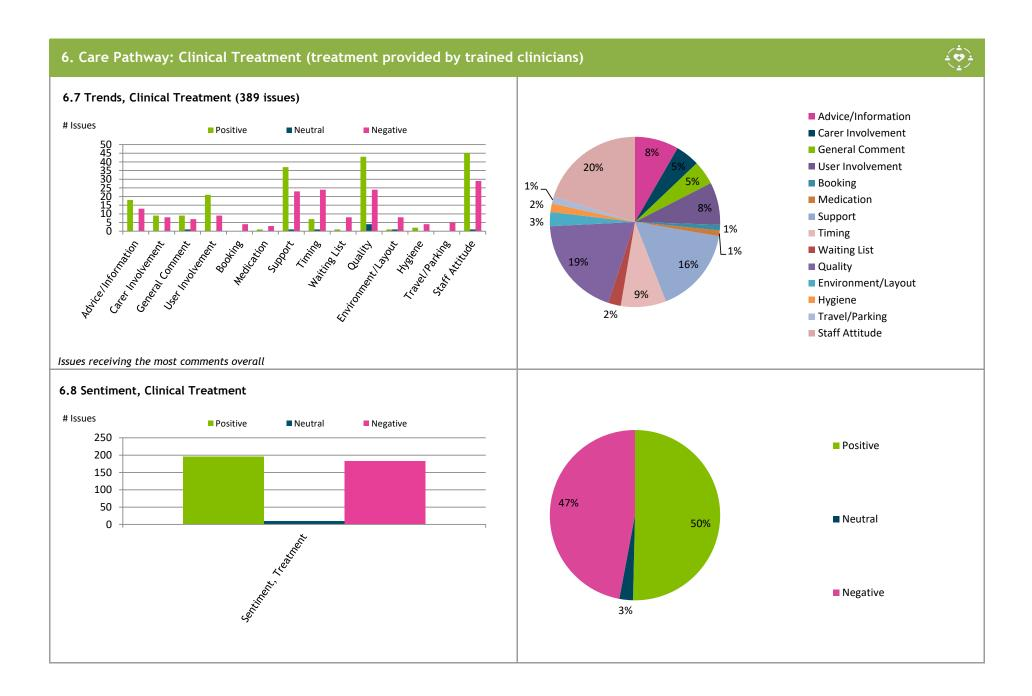


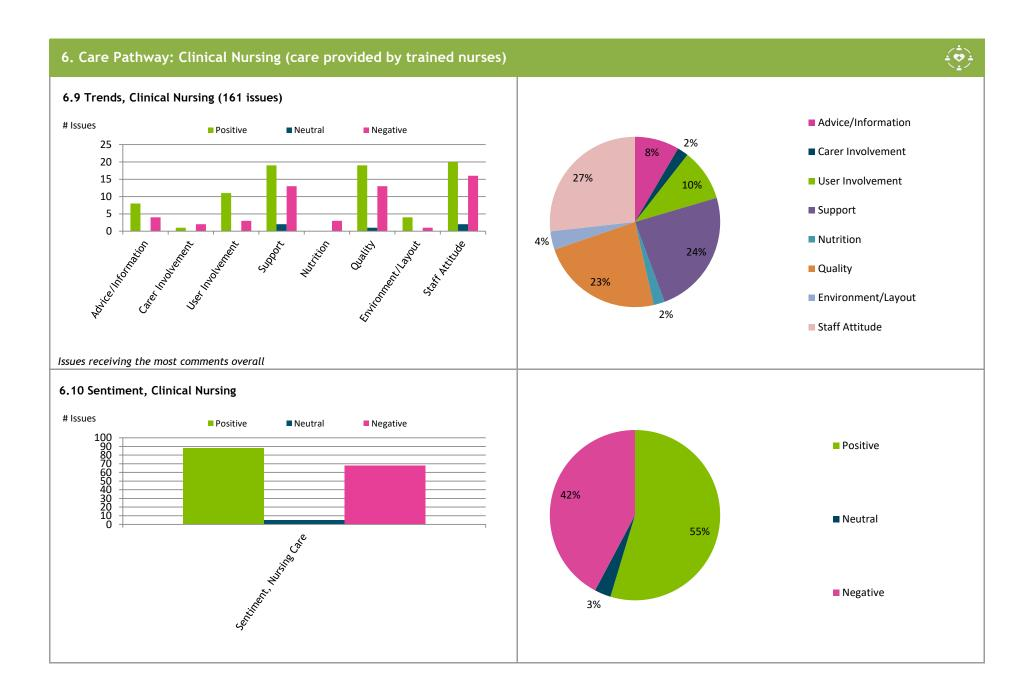




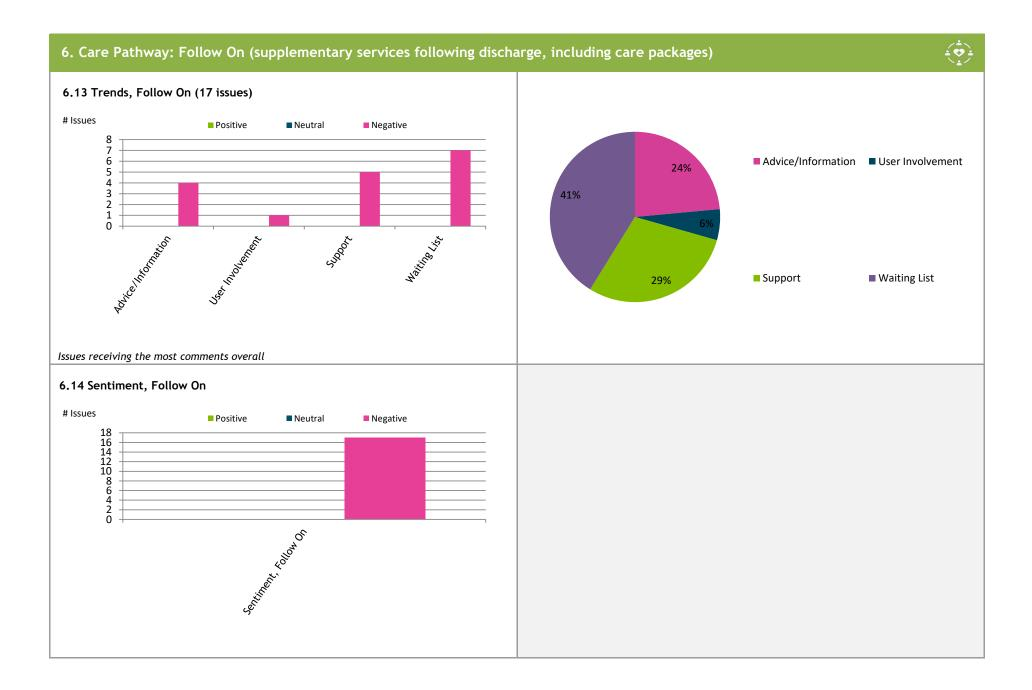












7. Data Table: Number of issues



	Issue Name	Descriptor		# Issues			
S			Positive	Neutral	Negative	1	
rer	Advice/Information	Communication, including access to advice and information.	28	0	28		
Ç	Carer Involvement	Involvement of carers, friends or family members.	10	0	10		
nts	General Comment	A generalised statement (ie; "The doctor was good.")	10	1	7		
Patients/Carers	User Involvement	Involvement of the service user.	33	0	16		
	Administration	Administrative processes and delivery.	0	0	10		
	Admission	Physical admission to a hospital ward, or other service.	0	0	3		
	Booking	Ability to book, reschedule or cancel appointments.	0	0	7		
	Cancellations	Cancellation of appointment by the service provider.	0	0	2		
	Data Protection	General data protection (including GDPR).	0	0	0		
ω	Referral	Referral to a service.	1	0	3		
Systems	Medical Records	Management of medical records.	0	0	2		
yst	Medication	Prescription and management of medicines.	1	0	4		
_O	Opening Times	Opening times of a service.	0	1	0		
	Planning	Leadership and general organisation.	5	0	11		
	Registration	Ability to register for a service.	0	0	1		
	Support	Levels of support provided.	65	3	60		
	Telephone	Ability to contact a service by telephone.	0	0	11		
	Timing	Physical timing (ie; length of wait at appointments).	8	1	31		
	Waiting List	Length of wait while on a list.	2	0	17		
	Choice	General choice.	1	0	1		
	Cost	General cost.	0	0	2		
S	Language	Language, including terminology.	1	0	0		
Values	Nutrition	Provision of sustainance.	2	0	3		
>	Privacy	Privacy, personal space and property.	1	0	2		
	Quality	General quality of a service, or staff.	71	5	47		
	Sensory	Deaf/blind or other sensory issues.	0	0	0		
	Stimulation	General stimulation, including access to activities.	1	0	1		

7. Data Table: Number of issues



	Issue Name	Descriptor		# Issues				
		•		Positive	Neutral	Negative	Total	
Environment	Catchment/Distance	Distance to a service (and catchment area for eligability).		0	0	1	1	
	Environment/Layout	Physical environment of a service.		6	1	12	19	
	Equipment	General equipment issues.		0	0	4	4	
	Hazard	General hazard to safety (ie; a hospital wide infection).		0	0	3	3	
	Hygiene	Levels of hygiene and general cleanliness.		4	0	6	10	
	Mobility	Physical mobility to, from and within services.		0	0	2	2	
	Travel/Parking	Ability to travel or park.		0	0	5	5	
Staff	Omission	General omission (ie; transport did not arrive).		0	0	3	3	
	Security/Conduct	General security of a service, including conduct of staff.		0	0	3	3	
	Staff Attitude	Attitude, compassion and empathy of staff.		80	3	68	151	
	Complaints	Ability to log and resolve a complaint.		0	0	2	2	
	Staff Training	Training of staff.		0	0	0	0	
	Staffing Levels	General availability of staff.		0	0	2	2	
			Total:	330	15	390	735	

Community Insight CRM