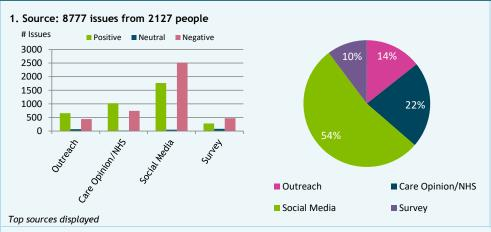
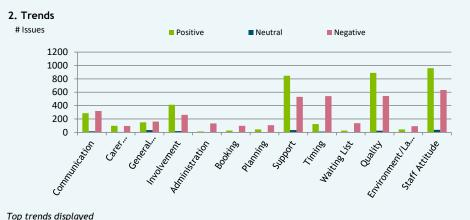
Hospital Services in North East London (NEL)

Community Insight Dashboard

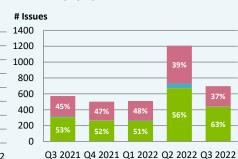


1 January - 31 December 2022









Up by 9%





Timeline: 3.4 Service Access

■ Positive ■ Neutral ■ Negative

Satisfaction Over Time



Overall Satisfaction: User Involvement: Quality:

Service Access: Up by 5%

Quarterly **Annually** Up by 3% Up by 6% **Up by 7% Up by 10% Up by 7%** Up by 9%

Trends by Satisfaction Level



Quality (60%) Support (59%) Involvement (59%) Staff Attitude (58%) Carer Involvement (48%)



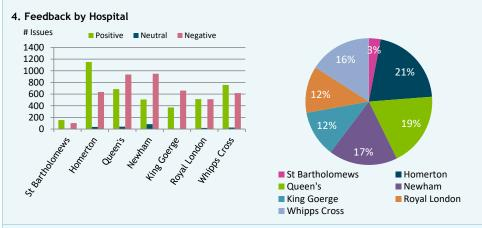
Administration (9%) Waiting List (16%) **Timing (18%)** Booking (22%) Planning (28%)

Hospital Services in North East London (NEL)

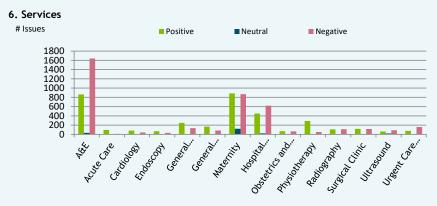
Community Insight Dashboard

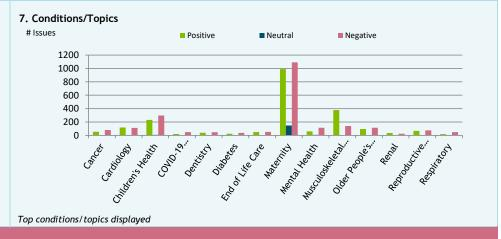


1 January - 31 December 2022









Services by Satisfaction Level



Top services displayed

Acute Care (90%) Physiotherapy (85%) Endoscopy (68%) General Outpatients (65%) Cardiology (64%)



Urgent Care Centre (32%) A&E (34%) Ultrasound (36%) Maternity (47%) Radiography (49%)

Conditions/Topics by Satisfaction Level



MSK (72%) Renal (54%) Cardiology (50%) End of Life Care (48%) Reproductive Health (47%)



Respiratory (28%) COVID-19 (General) (28%) Mental Health (33%) Diabetes (37%) Cancer (39%)