The Experience of GP Services: Central Walthamstow

A trends analysis report by Healthwatch Waltham Forest



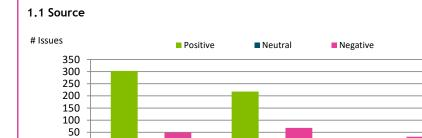
Healthwatch is the official consumer champion for users of health and social care services. We listen to people's stories, go od and bad, and report on their collective experience. In this report, we examine the experience of local GP services.

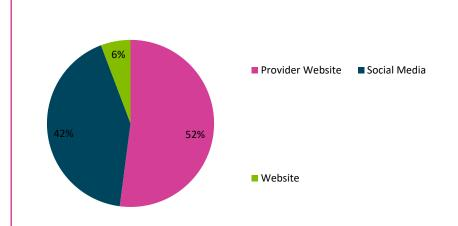
Reporting Period: 1 October 2022 - 30 September 2023



1. Data Source and Conditions/Topics

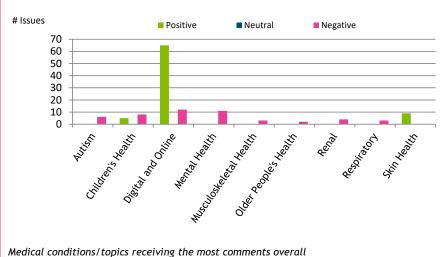


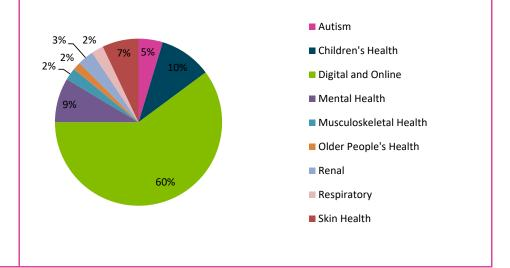




Sources providing the most comments overall

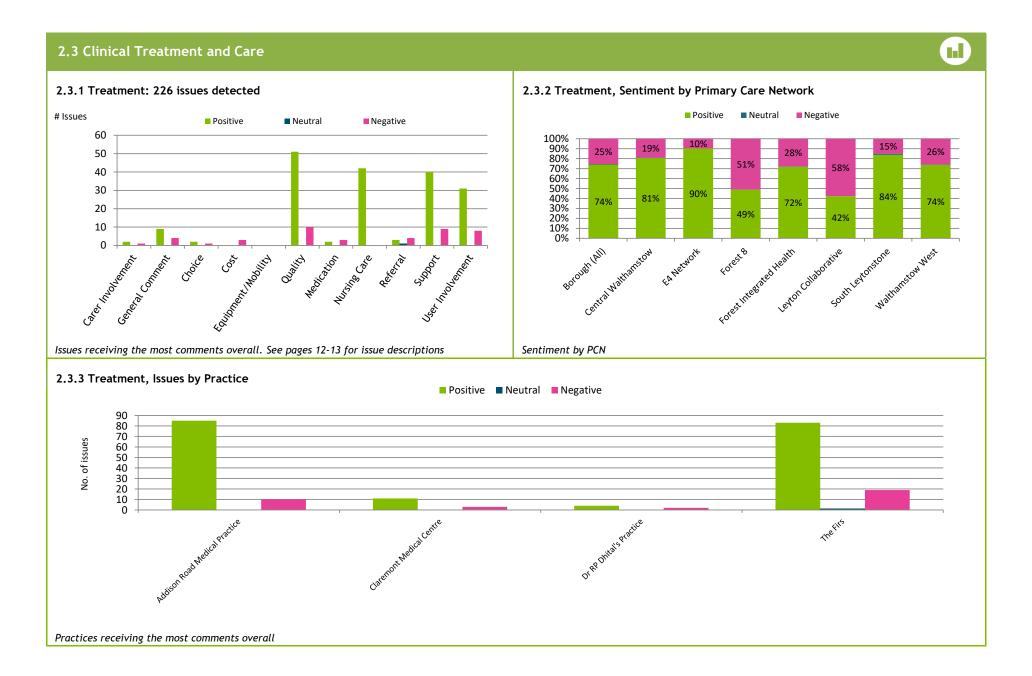
1.2 Stated medical conditions/topics













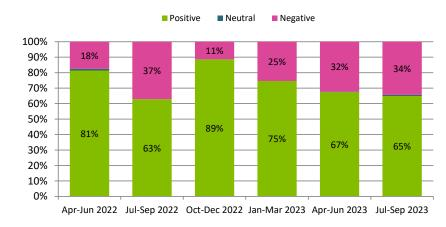




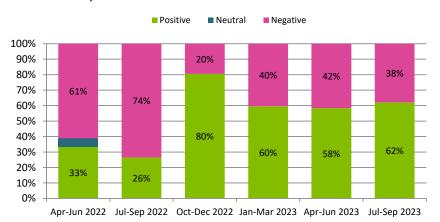
3. Timeline: 18 Month Tracker



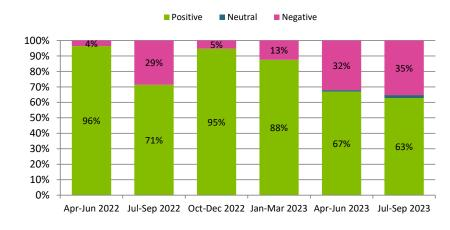
3.1 Overall Sentiment



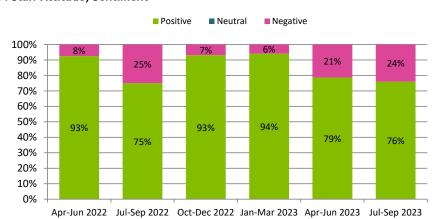
3.2 Service Access, Sentiment



3.3 Treatment and Care, Sentiment



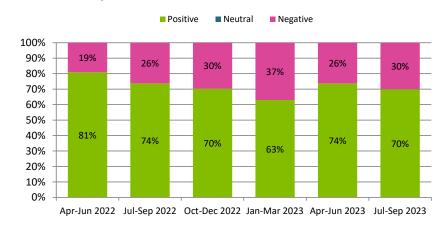
3.4 Staff Attitude, Sentiment



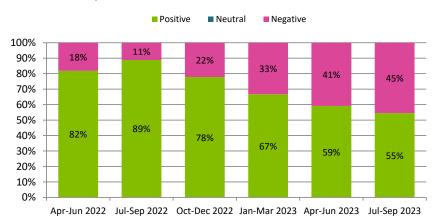
3. Timeline: 18 Month Tracker

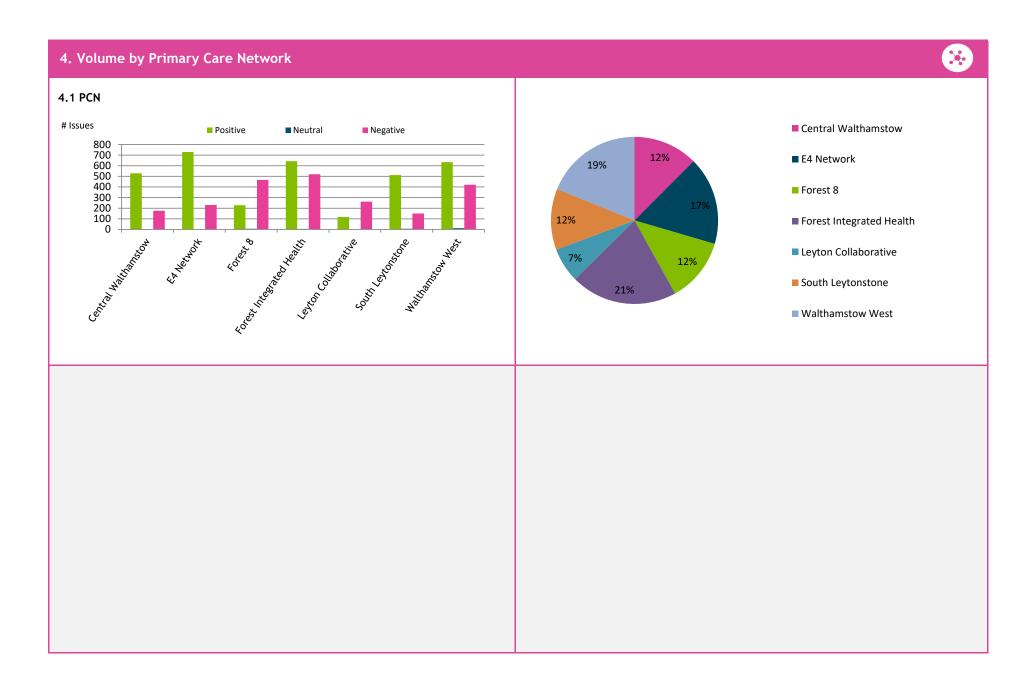


3.5 Administration, Sentiment



3.6 Communication, Sentiment





5. Data Table: Number of issues



	Issue Name	Descriptor		.	# Issu					
ទ	Add dog flatence the	Occupants of an including access to addition and information		Positive	Neutral	Negative	Total			
Patients/Carers	Advice/Information	Communication, including access to advice and information.		30	0	15	45			
	Carer Involvement	Involvement of carers, friends or family members.		2	0	1	3			
	General Comment	A generalised statement (ie; "The doctor was good.")		9	0	4	13			
	User Involvement	Involvement of the service user.		53	0	9	62			
Systems	Administration	Administrative processes and delivery.		6	0	15	21			
	Booking	Ability to book, reschedule or cancel appointments.		55	0	28	83			
	Cancellations	Cancellation of appointment by the service provider.		0	0	1	1			
	Data Protection	General data protection (including GDPR).		0	0	0	0			
	Referral	Referral to a service.		3	1	5	9			
	Medical Records	Management of medical records.		0	0	1	1			
	Medication	Prescription and management of medicines.		3	0	5	8			
Ø	Opening Times	Opening times of a service.		0	0	1	1			
	Planning	Leadership and general organisation.		9	0	1	10			
	Registration	Ability to register for a service.		0	0	0	0			
	Support	Levels of support provided.		89	0	15	104			
	Telephone	Ability to contact a service by telephone.		4	0	7	11			
	Timing	Physical timing (ie; length of wait at appointments).		22	0	6	28			
	Waiting List	Length of wait while on a list.		50	0	24	74			
	Choice	General choice.		2	0	1	3			
	Cost	General cost.		0	0	3	3			
Values	Language	Language, including terminology.		0	0	0	0			
	Nutrition	Provision of sustainance.		0	0	0	0			
	Privacy	Privacy, personal space and property.		0	0	0	0			
	Quality	General quality of a service, or staff.		81	0	13	94			
	Sensory	Deaf/blind or other sensory issues.		0	0	0	0			
	Stimulation	General stimulation, including access to activities.		0	0	0	0			

5. Data Table: Number of issues



705

	Issue Name	Descriptor		# Issues			
			Positive	Neutral	Negative	Total	
Environment	Catchment/Distance	Distance to a service (and catchment area for eligability).	0	0	0	0	
	Environment/Layout	Physical environment of a service.	0	0	0	0	
	Equipment	General equipment issues.	0	0	0	0	
	Hazard	General hazard to safety (ie; a hospital wide infection).	0	0	0	0	
	Hygiene	Levels of hygiene and general cleanliness.	1	0	1	2	
	Mobility	Physical mobility to, from and within services.	0	0	0	0	
	Travel/Parking	Ability to travel or park.	0	0	0	0	
Staff	Omission	General omission (ie; transport did not arrive).	0	0	2	2	
	Security/Conduct	General security of a service, including conduct of staff.	0	0	0	0	
	Staff Attitude	Attitude, compassion and empathy of staff.	108	0	17	125	
	Complaints	Ability to log and resolve a complaint.	0	0	1	1	
	Staff Training	Training of staff.	1	0	0	1	
	Staffing Levels	General availability of staff.	0	0	0	0	
			·				

Disclaimer:

The trends within this report are based on service user comments we have obtained from sources outlined on Page 2. Comments obtained from these sources may not be representative of all service users experiences or opinions.

Community Insight CRM

1

528

176

Total: