
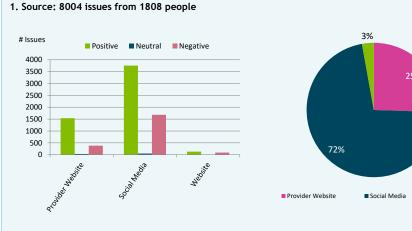
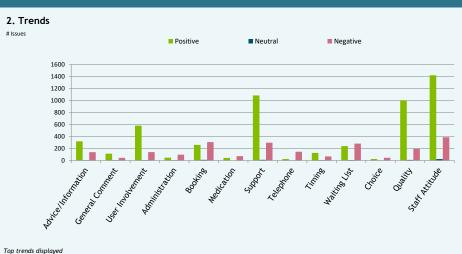
# Waltham Forest, GP Services

1 April 2023 - 31 March 2024









Top sources displayed



**Overall Satisfaction:** 

Treatment and Care:

Service Access:

Administration:



Quarterly

Up by 2%

Up by 2%

Up by 1%

Up by 6%



Annually

Up by 19%

Up by 17%

Up by 13%

Up by 26%

### 3.3 Timeline: Treatment and Care



### 3.4 Timeline: Administration



Positive Neutral Negative

Website

### Trends by Satisfaction Level



Quality (82%) User Involvement (80%) Support (77%) Staff Attitude (77%) Advice/Information (69%) Telephone (14%) Administration (31%) Choice (35%) Medication (37%) Booking (44%)

Community Insight: A partnership of Healthwatch and the NHS in East London

**Satisfaction Over Time** 

# Waltham Forest, GP Services

## 1 April 2023 - 31 March 2024



Community Insight: A partnership of Healthwatch and the NHS in East London